

# Guided tours through the mega solar plant

•Guided tours through the Ukishima Solar Power Plant (mega solar power plant) For reservations, please go to the information counter on the first floor of Kawasaki Eco Gurashi Mirai-kan on the day. \* Tours may be cancelled or modified due to weather conditions.

## Saturday

14:00 – 14:40 (Observation deck/Recycling plant)

## Sunday / Holidays

 $\textcircled{0}11:00-12:00 \ (\text{Observation deck/Recycling plant/Mega solar plant premises}) \\ \textcircled{0}14:00-15:00 \ (\text{Observation deck/Recycling plant/Mega solar plant premises}) \\ \end{cases}$ 

# Group tours

 Available Tuesday—Saturday (except holidays)
For reservations, please call or send a message through our website.



We offer workshops for making crafts with plastic bottles and other recyclable materials found in everyday life. For more information, see our website or Facebook page.



To Yokoyama JR Kawasaki Station	Tokyo To Tokyo
Keihin Kyuko Line <sub>Keikyu</sub> Kawasaki Station	
Tokyo Daishi Yokohama Route (Sangyo Doro)	
Chidori-cho Ukishima Route 2 Higashi-ogishima	Ukishima-cho Ukishima Incineration Plant
Tokyo Bay	Bay Shore Route of Metropolitan Expressway Tokyo Bay Aqua-Line Expressway

Signboards showing the way Ukishima Koen-mae crossing Ukishima Route 2 Ukishima Bus Terminal Ukishima Solar Power Plant Ukishima Incineration Plant

## Access

From JR Kawasaki StationTake a Rinko bus that takes the Kawa 03 route<br/>headed for Ukishima Bus Terminal. Get off at<br/>Ukishima Bus Terminal, the last stop.From Kisarazu StationTake a Kawasaki Kisarazu Line bus (which takes<br/>a route via Tokyo Bay Aqua-Line Expressway)<br/>and get off at Ukishima Bus Terminal.

From Tokyo International About 10 minutes by car Airport (Haneda)

About 10 min. walk from Ukishima Bus Terminal.
About 800 meters from the Ukishima Exit on the Bay
Shore Route of Metropolitan Expressway.
Please use public transportation to visit the facility.

## Information for visitors

Open Hours	Days closed	Tours
9:00 2 16:30 (Entry until 16:00)	Mondays and year-end and new-year holidays. When Monday is a holiday, the following day will be closed.	Free tours (No charge)

% For group tours, please notify the office beforehand.% Please bring your own bottle.


# Kawasaki Eco Gurashi Mirai-kan

Ukishima Incineration Plant 509-1 Ukishima-cho, Kawasaki-ku, Kawasaki 210-0862 TEL +81-44-223-8869 FAX +81-44-287-9604

homepage https://eco-miraikan.jp/ Facebook https://www.facebook.com/



# Kawasaki EcoLife museum For the Future)



# Welcome to Kawasaki Eco Gurashi Mirai-kan!



# **Eco-chans**

Logy has leaves growing on the head (Ecology). Nomy carries a wallet on the head (Economy). The two hold hands to promote sustainable lifestyles that are economical and friendly to the earth.

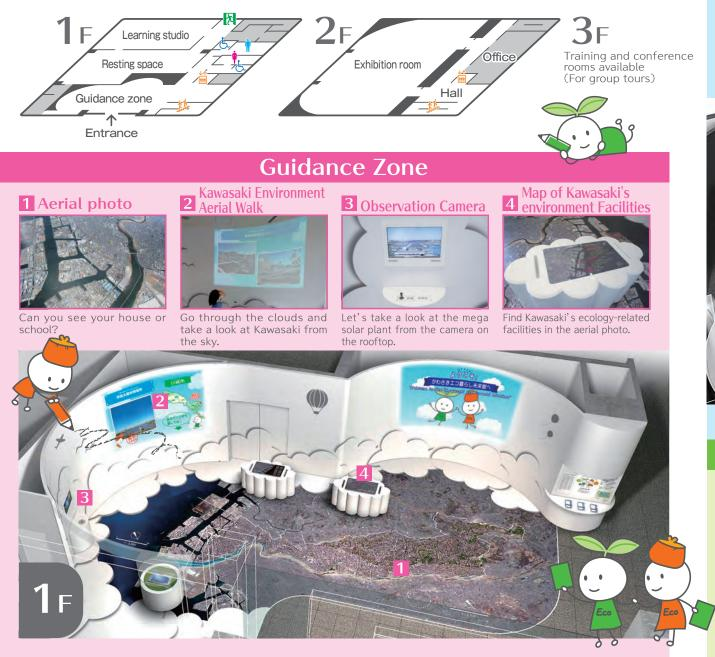
# About the Kawasaki mega solar power plants

The Kawasaki mega solar power plants are jointly operated by Kawasaki City and TEPCO Renewable Power,Inc. The power output of the Ukishima and Ogishima solar power plants totals approximately 20,000 kw. The two plants, starting operation in 2011, are the pioneers of mega solar plants in Japan.

We offer guided tours where you can get a nice view of the Ukishima Solar Power Plant from the observation deck next to the Mirai-kan.



# Look, listen, and touch! A learning facility where you can enjoy experiencing the environment



# Global Warming Challenge Zone

# 6 Earth in crisis

# 7 Go for green living!





**Renewable Energy Zone** 

8 Power of the earth

Learn about the renewable energy that makes use of the energy of the earth.

# Environmental Potential 9 of the Coastal area



Learn about the most advanced environmental technology gathered in the Kawasaki bay area.

## Hydrogen Will Transform 10 Kawasaki



Create your own avatar by answering the guiz and explore the hydrogen city.

# 11 Recycling productsThe road to resource12 recycling



Let's see how separated garbage is recycled into usable resources.



## Let's see how your recyclables are turned into new products.

# Resource recycling activities for a green life



# 14 Food waste bucket



Take a guiz and learn how to separate garbage properly for

### Learn how to reduce food waste in the home in everyday life.

Turn the page and look back What is happening to the Use an eco-check card to find as on our history. Think about earth? Caress the earth and many places as possible where the future of Kawasaki's make it clean. environment.

Life in Kawasaki and

**5** A Centennial Album

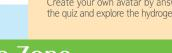
you can save energy at home.











# **Resource Recycling Challenge Zone**